Transition Booklet






Year 4 - Holly Class

Welcome to Year 4

Welcome to Year 4! We are very much looking forward to teaching you and have a very exciting year ahead.

Teachers

Your teachers this year is called Mr Osborn



Mr Osborn

Support staff

Your teaching assistant is called Mrs Woodgate.

Mrs Woodgate



<u>Our Classroom</u>

Our classroom is on the **top floor of the KS2 building** at the far end of the corridor.



We are called **Holly class**.



Our **classroom** looks like this.

Safe spaces – some children have a 'safe space' outside of our classroom. Please be respectful of these areas.




Worry Monsters – in our classroom, on the shelf at the front, we have a 'Worry Monster'. If you are worried about something, you can put a note or your name in the monster and an **adult** will know you need some **help**.



<u>Curriculum</u>

In Year 4, we will be **learning** about so many exciting topics! These will include:

Learning all about the Romans including making your own mosaic tile!



Learning all about Harry Potter and making our own fabric bunting!



Learning all about electricity and building your own torch!



Learning all about Ancient Greece and building the Panathenaic Stadium



School trips and shows

In Year 4, you will take part in the Year 3 and 4

Production in the Spring term.

We will be bringing our learning to life by visiting:

• The Verulamium Museum and Park in St Albans



to learn all about the Romans

• Harry Potter Studios in Leavesden to inspire our English writing and reading



Important information

- <u>Water bottles</u> You will need a water bottle to bring to school every day with your name on it. We put these in the tray by the sink in our classroom.
- Lockers and pegs You will have a locker to put your school bag in outside our classroom and a peg inside the classroom to put your coat on.
- <u>PE day</u> Our PE lesson is on a <u>Wednesday</u>. Please come to school that day wearing your PE kit.
- Swimming We go swimming on a Friday and we walk to the local sports centre for our lessons. Please make sure you have your swimming kit with you on this day.
- Fruit snack You can bring in a pot or piece of fruit/vegetable to have as a snack at playtime.











<u>Timings</u>



Learning starts at 8:40 am and the register is taken at 8:50 am and you will enter via the last door at the far right of the building in the main car park area.

The school day **finishes at 3:20 pm** and you will be picked up in the zones area outside the front of the main school building.



Playtime is at **10:45-11:00am** and lunchtime is **12:15-1:15pm.** At lunchtime, you will go out to play and will be called in to go for lunch **after Year 3.**

Your activity days at playtime and lunch are as follows:

- Basketball is on a Monday
- Football is on a Tuesday
- K2 climbing frame is on a Thursday



<u>The South Hill Way</u>

At South Hill, we all follow our behaviour rules **The South Hill Way**.

These use **The 4 Rs** to help us know what behaviour is expected at school and these are based on promoting **British Values**, which are **democracy**, **the rule of law**, **individual liberty and mutual respect**.



<u>Extra information for</u> <u>parents</u>

<u>Behaviour Model</u>

Working alongside 'The South Hill Way' is our **behaviour model**, which details possible rewards and consequences for **expected and unexpected behaviour**.

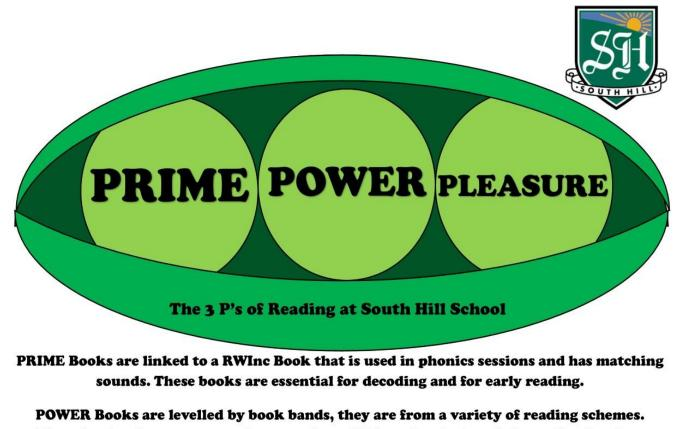
South Hill Behaviour Model					
Expected Behaviours			Unexpected Behaviours		
Following The South Hill Way Being Kind and Caring Showing Respect Having the right equipment Taking responsibility Listening Honesty		Sitting appropriately Taking Turns Displaying good manners Walking when inside Following class rules	Physically hurting Swearing Spitting Unkindness Disrupting learning Being Rude Refusal to follow instructions	Damaging school property Wandering around Passing notes Racist/Homophobic language Stopping yourself or others from learning	
Incentives Stickers Certificates Extra golden time Class rewards House Points Extra break time Head Teacher Award Speaking to Parents	<u>Teaching</u> Modelling behaviour Conversation Verbal/ Specific Praise Reminder of expectations PSHE/Zones/Circle time Catch the Good		<u>Consequence</u> Time away (reflection) Minutes off: Break/Lunch/Golden Time Time in another class Catch up missed work (At Home/break time) Speaking to Parents Speaking to Senior Leader		<u>Teaching</u> Conversation Restorative conversation Modelling Social stories/Comic strip conversations Reminder of expectations Verbal Warning PSHE/Zones/Circle Time

<u>Reading books and</u> <u>reading records</u>

At the start of their reading journey, pupils will have three types of reading books: Prime, Power and Pleasure. When pupils graduate from the Read Write Inc phonics scheme, they will have two types of books – Power and Pleasure.

Prime books will be changed **twice a week** on a **Monday and Friday. Your library day is on a Tuesday.** Pupils can choose a reading book they would like to read from their colour book band.

Pupils are expected to read regularly at home and have their reading record signed by an adult **5 times per week** in their reading record book.



These books give a structured approach to children developing their reading further.

PLEASURE Books are 'real books' found in the school library and class reading areas.

<u>How can I help my</u> <u>child at home</u>?

We would really encourage you to talk to your child regularly about what they have been learning about in school. A good starting point could be:

"Tell me about your day."

We would also recommend:

- <u>**Reading</u>** Ensure your child is reading at least 5 times a week and ask them questions about what they have read to ensure they understand and develop their comprehension skills. Read books to your child and try to use a wide variety of genres and types of book.</u>
- <u>Verbal feedback</u>- Ask your child about their learning daily and find out about their school day. Ask them what conversations they have had with their class teacher about their learning.
- <u>Homework routine</u>- Set a weekly timetable so that your child gets into a good routine of doing homework, including reading, practising their spellings and times tables and completing homework tasks.
- Learning through play- Use games at home to practise key learning skills. For example, you could ask your child to write a story, act out a play, write a shopping list together, make a model, show you another way of completing a maths calculation the possibilities are endless!



South Hill Primary School School Uniform Policy

At South Hill School we believe that school uniform can play a key role in providing a sense of belonging and identity. Parents and carers are asked to ensure that pupils follow the School Uniform Policy. We are proud of our pupils and the way they are dressed at school.

Uniform may be purchased online from Mapac, who stock all uniform, including items with the school's crest. Non-branded items may be purchased from a variety of retailers. Please be aware that ordering uniform from Mapac can take up to two weeks.

https://www.mapac.com/education/parents/uniform/southhillprimaryHP1

Pre-loved uniform is available from the school/PTA. Please contact the school office.

School uniform for all pupils

- White blouse or white polo shirt (with or without school crest)
- Grey skirt, pinafore or grey trousers
- Bottle green sweatshirt, cardigan or fleece (with or without school crest)
- White, grey or black socks, or grey or black tights
- Footwear: sensible black school shoes (not trainers)

Summer uniform

- Grey shorts
- Green and white striped or checked school dress or playsuit
- Sun hat or cap

Outdoor wear

• Warm, waterproof coat for outdoor breaks and lunchtimes

PE kit for all pupils (to be worn on PE days)

- Green PE T-shirt
- Plain black or green shorts
- Black cycling shorts
- Plain black or green joggers
- School fleece
- Black or white trainers

Forest School

- Wellies or old trainers
- A waterproof coat
- Additional outerwear according to weather (eg gloves, hats, sun hats etc)

Reception and KS1 pupils must have a book bag or rucksack in green or black

KS2 pupils must have a rucksack in green or black

Hair - All pupils with long hair should have their hair tied back

Nail Varnish – Nail varnish is not permitted

Earrings – Stud earrings only. No earrings should be worn on PE days. If they are, pupils are responsible for removing earrings or taping them up. No other jewellery to be worn (with the exception of religious artefacts, which must be removed for PE)

Please name all school uniform, so that it can be reunited with its owner if it is mislaid. Unnamed lost property is regularly displayed outside the KS1 entrance by the hall. Unclaimed uniform is disposed of at the end of each term.



