

Parent guide to Year 6

Sycamore & Hazel

Welcome to Year 6



Welcome to Year 6! We are very much looking forward to teaching your child and have a very exciting year ahead.

Our school day starts between **8:40am and 8:50am** (rolling start) and pupils in Year 6 enter via the last door at the far right of the building in the main car park area.

The school day finishes at **3:20pm** and pupils are picked up in the area outside the front of the main school building.

The school calendar can be found here, with important dates for the year ahead:

https://www.southhill.herts.sch.uk/calendar

Meet the teachers





Mrs Howard

Mrs Clare

Mrs Sisulu

Hazel Class will be taught by Mrs Sisulu, with Miss Fawcett as our Teaching Assistant and Miss Jones as the support worker.

Sycamore Class will be taught by Mrs Howard (Mon-Weds) and Mrs Clare (Thurs & Fri), with Miss Vader as our Teaching Assistant and Miss Hamer as the support worker.

The South Hill Way



At South Hill, we all follow our behaviour rules **'The South Hill Way**'.

These use '**The 4 R's**' to help us know what behaviour is expected at school and these are based on promoting '**British Values**, which are Democracy, The rules of law, Individual liberty and Mutual respect.



The South Hill Way



	591	South Hill Bel	haviour Model			
	Expected Behaviours		aviours	Unexpected		<u>Behaviours</u>
Working alongside, 'The South Hill Way' is our behaviour model which details possible rewards and consequences for expected and unexpected behaviour.	Following The South Hill Way Being Kind and Caring Showing Respect Having the right equipment Taking responsibility Listening Honesty		Sitting appropriately Taking Turns Displaying good manners Walking when inside Following class rules	Physically hurting Swearing Spitting Unkindness Disrupting learning Being Rude Refusal to follow instructions	Wandering around Passing notes Racist/Homophobic ng language Stopping yourself or others	
	Incentives Stickers Certificates Extra golden time Class rewards House Points Extra break time Head Teacher Award Speaking to Parents	Con Vert Rem expe PSH	<u>Teaching</u> lelling behaviour versation bal/ Specific Praise hinder of ectations E/Zones/Circle time ch the Good	<u>Consequence</u> Time away (reflection Minutes off: Break/Lunch/Golden Time in another class Catch up missed work Home/break time) Speaking to Parents Speaking to Senior Lea	, Time (At	<u>Teaching</u> Conversation Restorative conversation Modelling Social stories/Comic strip conversations Reminder of expectations Verbal Warning PSHE/Zones/Circle Time

Our Curriculum



At South Hill, we follow the **'National Curriculum**', and our 'Curriculum offer' is detailed on our school website: <u>https://www.southhill.herts.sch.uk/our-</u> <u>curriculum</u>

South Hill Primary School
Image: South Hill Primary School

Image: South Hill Primary School
Image: South Hill Primary School

Image: South Hill Primary School
Image: South Hill Primary School

Image: South Hill Primary School
Image: South Hill Primary School

Image: South Hill Primary
South Hill Primary School

Image: South Hill Primary
South Hill Primary

Image: South Hill Primary
South Hill

There are many useful pages which detail our School Curriculum in each subject as well as an introduction to each Year group:

https://www.southhill.herts.sch.uk/year6



Communication



This year, we will continue to use the app 'Class Dojo' to communicate with parents, as well as regular school emails, newsletters and information on our website. Please do ensure your email address and contact details are up to date with the school office.


Class Dojo will be used for Year group specific and whole school communication messages and reminders, as well as sharing learning and whole school messages once a week.

Please ensure you have downloaded the app. Please contact the school office if you need an access code.

Please could we remind all parents that we do not use the messaging function on the app. All messages, of a pastoral nature, need to be sent via the school email address please:

admin@southhill.Herts.sch.uk







South Hill Primary School School Uniform Policy

At South Hill School we believe that school uniform is advantageous to self-discipline, social cohesion and wellbeing. All parents, carers and pupils are requested to ensure that all pupils follow the school dress code. We are very proud of our pupils and of the way they are dressed at school.

Uniform may be purchased online from Mapac who stock all uniform including items with the school's crest. Non-branded items may be purchased from a variety of retailers. Please be aware that ordering the uniform can take up to two weeks.

https://www.mapac.com/education/parents/uniform/southhillprimaryHP1

Second-hand uniform is available from the school/PTA. Please contact the school office.

School Uniform for all Pupils (required)

- · Bottle green fleece/Bottle green sweatshirt/ cardigan (with or without school crest)
- White blouse or white polo-shirt (with or without school crest)
- Grey skirt/ pinafore/ grey trousers
- White/ grey/ black/ green socks or tights
- Footwear: Sensible black school shoes not trainers (no lights or toys)

Warm Weather Uniform

- Short sleeved polo shirt or blouse (with or without school crest)
- Grey shorts
- Green and white striped or checked school dress/ playsuit
- Sun hat/ cap

Outside wear

Coat or jacket for outdoor break and lunchtimes

P.E. kit for all pupils (to be worn on PE days)

- Green sports T shirt
- Bottle green shorts (summer uniform)
- Plain black/ green joggers & plain tracksuit top/ school jumper/fleece (winter uniform)
- Black or white trainers
- Football shirts are <u>not</u> to be worn

Forest school

- Wellies/ old trainers
- A waterproof coat
- Appropriate clothing according to weather (gloves , hats, sunhats etc)

Swimming (Year 4)

- Towel
- Trunks/swimsuit (one piece not bikini)
- Goggles
- Swimming hat
- Carrier bag/water proof bag

All KS2 pupils must also have rucksack in green/ black (SH logo ones are available from the uniform suppliers)

All Reception and KS1 pupils must also have a book bag/ rucksack in green/ black (SH logo ones are available from the uniform suppliers)

Hair - All children with hair below the shoulder should have their hair tied back using green/ black hair accessories.

Nail Varnish - Nail varnish is not permitted.

Earrings – Stud earrings only. No earrings for PE. They must be taken out or taped for PE by the pupil. No other jewellery to be worn (with the exception of religious artefacts which must be removed for PE). ALL ITEMS MUST BE MARKED WITH THE OWNER'S NAME. LOST PROPERTY IS COLLATED IN SCHOOL AND WILL BE DISPLAYED TERMLY OUTSIDE BEFORE BEING DISPOSED OF










Our School Uniform policy can be found here and on our school website.

Homework



Children will be provided with homework on a Tuesday and a Friday. This will be from CGP books and will cover spelling, punctuation and grammar, writing, reading and Maths (reasoning and arithmetic).

Pupils will also be given **spellings** to learn on a Wednesday, ready for a test the following Wednesday. We also expect them to practice times tables at home regularly using the app **'Times Table Rockstars'**, as well as **reading** at least five times per week.




Reading books



At the start of their reading journey, pupils will have three types of reading books: Prime, Power and Pleasure.

When pupils graduate from the 'Read Write Inc' phonics scheme, they will have two types of books – Power and Pleasure.



The 3 P's of Reading at South Hill School

PRIME Books are linked to a RWInc Book that is used in phonics sessions and has matching sounds. These books are essential for decoding and for early reading.

POWER Books are levelled by book bands, they are from a variety of reading schemes. These books give a structured approach to children developing their reading further.

PLEASURE Books are 'real books' found in the school library and class reading areas.

Reading Records



Most pupils in KS2 will have two books; one book from our whole school reading scheme and one book for pleasure.

Reading scheme books will be changed **twice a week** on a **Monday and Friday.** Pupils can choose a reading book they would like to read from their colour book band.

Pupils are expected to read regularly at home and have their reading record signed **5 times per week** in their reading record book – children can sign their own reading records and adult signing at least once a week

In class, Pupils will participate in regular reading Activities with their class teacher and TA and this will be shown by a stamp and/or short comment in their reading record.



Housekeeping



- Waterbottles please could we ask that every child has a named water bottle in school and this is taken home daily to be cleaned and refilled.
- **PE Day** Pupils need to wear their PE kit to school please on their PE day. This is:
 - Tuesday and Thursday for Hazel
 - Wednesday and Thursday for Sycamore
- Fruit snack Pupils can bring in a pot or piece of fruit/vegetable to have as a snack at playtime.





How can I help my child at home?



We would really encourage you to talk to your child regularly about what they have been learning about in school. A good question to ask is: "Tell me about your day."

We would also recommend:

- **Reading-** Ensure your child is reading at least 5 times a week and ask them questions about what they have read to ensure they understand and develop their comprehension skills. Read books to your child and try to use a wide variety of genres and types of book.
- Verbal feedback- ask your child about their learning daily and find out about their school day. Ask them what conversations they have had with their class teacher about their learning.
- **Homework routine-** Set a weekly timetable so that your child gets into a good routine of doing homework, including reading, practicing their spellings and times tables and completing homework tasks.
- Learning through play- Use games at home to practice key learning skills. For example, you could ask your child to write a story, act out a play, write a shopping list together, make a model, show you another way of completing a maths calculation- the possibilities are endless!